LP Miller Comprehensive Student Handbook



2023-2024

Contents

Welcon	me to L.P. Miller Comprehensive	3
Admins	strative Personnel at L.P	4
L.P. Mil	ller Foundations	6
Mi	ission Statement	6
Vis	sion	6
L.P. Mil	ller Online	6
B.E	E.A.R.S MATRIX	7
Scl	hool Wide Behaviour Matrix	8
Ed	lucation Act and Regulations: Duties of Pupils	10
Stu	udent Attendance Policy	11
Sp	pecific Expectations	12
L.P	P. Smart Device, Tablet and Laptop Usage	14
Pe	ersonal Apparel and Dress Code	17
Но	omerooms	19
Ве	ell Schedule	21
Cla	asses at L.P. Miller	22
Lu	ınch Time	24
En	nd of the Day	24
NESD C	Calendar Error!	Bookmark not defined.
Student	t Activities	25
Stu	udents' Representative Council	256
Stu	udent Government	25
Atl	hletics	25
Scl	chool Clubs and Student Organizations	26
Supply	Lists	26
Div	vision III Supplies	27
Div	vision IV Supplies	29

Welcome to L.P. Miller Comprehensive

Welcome to the 2021-2022 school year at L.P. Miller Comprehensive School, the Home of the Bears. At L.P. Miller there has been a long, outstanding commitment to excellence in many diverse areas. It is essential that as you enter this year, you set goals that extend your abilities. As it is stated in our mission statement, we are committed to excellence in education. Together we share the responsibility for teaching and learning equally and strive to respect each other's strengths and differences.

At L.P. Miller Comprehensive we believe it is essential that each and every one of us behave as B.E.A.R.S. Students are to Behave with Excellence, Accountability, Respect and Strength. You will see posters throughout the school reminding you what that means.

As students you have the responsibility to make the most of all the opportunities that are available to you. Attend all classes, be on time, and keep up with your assignments. We are a learning community and whether it be staff or fellow students, all of us are here to assist you in the job of learning. As members of our school we challenge you to demonstrate positive leadership, have pride in your school and your work, to care for each other, and to take personal ownership for the school environment.

Our focus at L. P. Miller Comprehensive School is on ensuring that all students successfully complete their courses and are prepared to move to their next level of education or their next stage in life. To achieve this, we will continually strive to seek ways to improve our teaching and learning, to the benefit of all of us.

Ms. N. Stadnek, Principal Mrs. Shelley Lockwood, Vice-Principal Mr. K. Stene, Vice-Principal

Adminstrative Personnel at L.P.



L.P. Miller

To the young men and women attending L.P. Miller Comprehensive School

As you pass through the entrance of L.P. Miller Comprehensive School for the first time think of a keen, lively, mischievous, humorous young man who some years ago on a bright September morning was entering upon a similar experience. This lad became the man whose name your school bears.

In all young people there is a built-in goodness – a desire to give the best to the task at hand, to be generous and fair, and to have patience with themselves and with others. Very often those inner qualities are smothered or lost in the pressures of everyday living. But somehow Len Miller was able to hold on to these qualities and to put them to use in his everyday life.


It would be his hope that you bring to this building your courage, your generosity, your spirit of good will, and your patience toward others with whom you live and work each day.

(Written by Gertrude Miller, Len Miller's wife on the opening of the L.P. Miller Comprehensive School, 1969)



- L.P. Miller Comprehensive is named after Leonard P. Miller who was the Secretary Treasurer of the Nipawin School Division No. 61.
- The "Comprehensive" in L.P. Miller means that we offer a broad range of classes; electronics, drafting, pottery, visual arts, music, drama, construction, machining, mechanics...your education is Comprehensive at L.P. Miller.
- o Our colours are red and gold and black.
- We are the home of the Bears

 \circ We have approximately 430 students here from grades 7 – 12.



L.P. Miller Foundations

Mission Statement

Committed to Excellence in Education

<u>Vision</u>

- ❖ Providing a student-centered approach that meets the needs of all students
- Providing students with positive learning experiences in a safe, supportive environment.
- Empowering students to become lifelong learners
- Fostering respect for our diverse educational community
- Appreciating individual differences while educating all students to reach their potential
- Working together and enhancing communication with all members of the school community

L.P. Miller Online

Website: http://lpmiller.nesd.ca/

Facebook: find us at LP Miller Comprehensive School

Twitter: follow us at LPMillerBears

Student Expectations – Behaving Like a B.E.A.R.

Students at L.P. Miller behave like B.E.A.R.S. – that means we Behave with Excellence, Accountability, Respect and Strength.

B.E.A.R.S MATRIX

Behave With	Excellence	Accountability	Respect	Strength
To yourself	 Be honest Follow-through Do what is expected and right Strive to accomplish personal goals 	 Attend all classes and be on time Follow class expectations & routines Keep track of belongings 	 Wear appropriate clothing Maintain personal hygiene Present yourself with dignity 	- Accept that we all have strengths and weakness. Work to emphasize your strengths and improve upon your weaknesses.
To others	 Develop caring friendships Be trustworthy Act in a way which benefits others 	 Admit, fix, and learn from your mistakes Treat others as you would like to be treated 	 Words are powerfuluse them positively Acknowledge and respond kindly to individual differences 	 Stand up for those who cannot stand up for themselves Seek and/or encourage peaceful solutions to conflict
To Learning	 Give your best effort Complete all of your work Ask for extra help Do your own work 	 Be prepared to learn Bring all of your materials Meet deadlines Make-up all missing assignments Study for tests and quizzes Wait for permission to use technological devices 	 Arrive to class on time Appreciate others' right to learn Appreciate your learning opportunities 	 Whenever possible choose assignments which emphasize your strengths and build upon your weaknesses Be open to receiving supports to help you learn
To our School	- Remember wherever you go you represent LP Miller	- Accept consequences for actions, both positive and negative	Take care of your lockerOnly eat in the MPR	- Be a positive role model for other students

School Wide Behaviour Matrix

	School	Classrooms	Hallways	Computer
				Labs
Respect Self, Others, and Property	*Be polite *Use respectful and appropriate language *Respect staff and peers *Be friendly, empathetic and accept individual differences *Respect property and equipment belonging to school or others *Clean up after yourself *Follow dress code	*Wait for permission to use technological devices (cell phones, ipods, etc) *Be aware that each teacher will have their own rules regarding: - drinks - junk food - hats - technological devices *Check the printer you are printing to before you print	*No eating or drinking in hallway *Please walk *Use garbage and recycle bins *Take care of your locker *Hands off others and their property (including PDA) *Refrain from wearing dirty shoes into the school * Don't deface walls *No roughhousing *Back and upper hallways are not used for spares	*No food or drink *Use computer care rules *Use appropriate volume in headphones and voice *No unauthorized games or social networking sites *Check the printer you are printing to before you print
Be Responsible and Choose to Learn	*Be on time and prepared *Follow directions *Be positive	*Organize work *Complete all assignments given and hand them in on time *Ask for help when needed *Respond appropriately *Listen attentively *Be on task *Participate in learning *Ask questions, volunteer answers *Give your best effort everyday *Listen quietly during announcements *Follow classroom rules *Check Students Achieve regularly to monitor progress	*Read info on bulletin boards/calendar/on t.v. *No wandering during class time	*Report equipment problems immediately *Return books and other materials on time *Keep room neat and orderly *Do not abuse student privileges *Log off and push in chair when done *Don't waste paper
	Out of School	Bus	Washrooms	Outside on School
Respect Self, Others and Property	*Follow school rules and guidelines *Respect, listen and respond to chaperones or hosts *Respect vehicles *School dress code still in effect	*Clean up after yourself *Greet and thank your driver *Enter and exit in an orderly fashion *Monitor your volume *Follow the driver's requests *School rules still apply	*Wash hands using soap *Appropriate tone, volume, and language *Respect privacy *Leave the lights on *Use washrooms at break whenever possible *Do not use your cell phone *Refrain from standing on seat or tank *Do not loiter	*Do not litter *Use equipment appropriately *Same expectations apply inside as outside *No smoking or tobacco products *Drive with care and attention *Stay off private property

	Out of School Activities	Bus	Washrooms	Outside on School Property
Be Responsible and Choose to Learn	*Be positive *Be a good school representative	*Comply with safety rules *Remain seated while bus is in motion *Legs out of the aisle *Report graffiti and damage *Be ready when your bus arrives *Gather your belongings	*Be tidy (using toilets, sinks and urinals appropriately) *Put garbage in cans *Tell a staff member if there is a problem *wrap sanitary products *No graffiti	*Let a supervisor know if a problem occurs
	Gym	Cafeteria/Multi-Purpose Room	Assemblies	Library
Respect Self, Others, and Property	*No food, drink and/or gum *Clean up after yourself *Help take down equipment and return it to its appropriate storage space *Respect the role of caretakers *Return equipment in the same condition you receive them *Use appropriate volume *Do not touch curtains *Stay off stage *Wear scuff/skid free shoes	*Sit on chairs, not table tops *Listen to the cafeteria supervisor *Clean up table/floor after eating	*No food, drink and/or gum *Remove hats for formal assemblies *Do not use personal technological devices *Use appropriate applause/responses *Celebrate others success as well as your own *Listen attentively *Participate according to expectations	*No food or drink *Limited or quiet talking *Follow check-in, check-out procedures *Return materials on time *Respect equipment and books *Check with librarian/teacher before colour printing *No unauthorized games or social networking sites *Check the printer you are printing to before you print
Be Responsible and Choose to Learn	*Report equipment problems to gym teacher *Follow safety rules *Clean shoes only *Listen/follow directions *Change out for gym; dress appropriately *Maintain personal hygiene *Participate and try your best *Show sportsmanship	*Clean microwave after use *Discard garbage when finished eating *Recycle *Put tray away	*Enter/exit in an orderly fashion *Sit properly (do not lay down, recline or put feet up on chairs) *Sit where assigned	*Tidy your work area *Use for study, research, homework, assigned work

Education Act and Regulations: Duties of Pupils

Section 150

- (1) In the exercise of his or her right of access to schools and to the benefits of education services pursuant to this Part, a pupil shall comply with subsections (2) and (3)
- (2) Every pupil shall co-operate fully with all persons employed by the board of education or the conseil scolaire and any other persons who have been lawfully assigned responsibilities and functions with respect to the instructional program of the school or any special or ancillary services that may be provided or approved by the board of education, the conseil scolaire or the department.
- (3) Every pupil shall:
 - a. attend school regularly and punctually;
 - b. purchase any supplies and materials not furnished by the board of education or the conseil scolaire that the principal considers necessary for any particular course of instruction;
 - c. observe standards approved by the board of education or the conseil scolaire with respect to:
 - (i) Cleanliness and tidiness of person;
 - (ii) general deportment;
 - (iii) obedience;
 - (iv) courtesy; and
 - (v) the rights of other persons;
 - d. be diligent in his or her studies
 - conform to the rules of the school approved by the board of education or the conseil scolaire; and
 - f. submit to any discipline that would be exercised by a kind, firm and judicious parent.

Section 151

(1) Every pupil is accountable to the teacher for the pupil's conduct on the school premises during school hours and during those hours that the teacher is in charge of the pupil in class or while engaged in authorized school activities conducted during out-of-school hours.

- (2) Every pupil is accountable to the principal for the pupil's general deportment at any time that the pupil is under the supervision of the school and members of the teaching staff, including the time spent in travelling between the school and the pupil's place of residence.
- (3) Subject to the stated policies of the board of education or the conseil scolaire every pupil is accountable to and shall report to the principal in accordance with the procedures approved by the board of education or the conseil scolaire.
- (4) The employees of the board of education or the conseil scolaire mentioned in subjection (3) are accountable to and shall report to the principal in accordance with the procedures approved by the board of education or the conseil scolaire.

Student Success Policy

- 1. Regular attendance in class is one of the most important contributing factors to student learning. Classes, which stress the process of learning as well as the subject content and the continuous evaluation of students, require regular attendance.
- 2. All students are expected to attend regularly and punctually.
- 3. Responsibility for regular attendance rests with students and parents.
- 4. When a student is absent from school for any reason, the parent/guardian must provide the school with a written note or phone call as to the reason for the absence. Parents are expected to phone the school between 8 a.m. and 4:00 p.m. at 862-4671 to report excused absences prior to, or on the day of the absence. Please report absences within 48 hours. Parents will be notified via email, phone, and/or text if a student misses 4 or more unexplained absences. At this time, a Response to Intervention plan will be initiated (RtI) to support improved attendance.
- 5. a) Excused absences are defined as illnesses, medical or dental appointments, death in the family, religious holidays, emergencies, school activities verified by staff, and absences sanctioned by the vice-principals/principal of the school.
 - b) If the student is missing school for medical reasons, the school may request a doctor's verification.
- c) Extended travel by a student requires that the parent/guardian inform the vice-principal or principal of the period of absence from school that is anticipated as a result of the travel. A student may be required to complete assigned work during the travel time; however, it is the responsibility of the student and of the parent to maintain reasonable continuity in the progress in the courses upon the student's return.
- d) Excused absences will also include instances where school buses are unable to operate or when extremely cold weather prevents students from attending school.

- e) Students and parents should try to make every effort to arrange medical and dental appointments outside of school hours.
- 6. All other absences are inexcusable. All absences not verified by the parent or sanctioned by the administration will be considered inexcusable.
- 7. Students who accumulate **four to seven inexcused absences** in any class will have their attendance reviewed by the administration.

Upon review:

- a.) Division 3 students (grade 7, 8, 9) will engage in the Response to Intervention (RtI) process where parents/guardians will meet to discuss the concerns to date. A solution focused process will be created to help the student return to "on track" status. A step by step success plan will be developed and followed using resources as required.
- b.) Division 4 students (grade 10, 11, 12) will engage in the Response to Intervention (RtI) process for that class. The team (parents/administrators/teachers/outreach) will work together. The final goal will be for the student to catch up on course work and understand the importance of earning complete credits.
- 8. Special consideration will be given to students suffering from prolonged illnesses.
- 9. If a student plans to leave school during school hours, they are expected to:
 - a) fill in a permission slip and have it signed by the principal or vice-principal;
 - b) have their parent or guardian call in to excuse their absence
- 10. **Green permission slips do not excuse a student's absence from classes.** Parents still must notify the school, unless it is a school-sponsored activity.
- 11. Parents may obtain an attendance profile at any time upon request.

Specific Expectations

Attendance and Punctuality

1. Regular attendance is expected of all students. It is you and your parents' responsibility to provide the school with a satisfactory reason for any absence. Parents are asked to phone the school (or write a note) to report absenteeism. Staying at home to study or work is not acceptable. However, absenteeism that the parent feels is excusable may be negotiated with the school administration. Please refer to the school attendance policies for further clarification. You are expected to be on time for all classes, as students who are deemed habitually late for classes will be expected to serve make-up time.

Classroom Punctuality

- a.) Each student is responsible to be in class when the bell rings. Teachers must model punctuality by being in class at the beginning of the period and by commencing with the lesson.
- b.) When the bell rings, the teacher should close the classroom door, take attendance, and begin to teach.
- c.) Students who are late should go directly into the class. The teacher should mark the student late on the online attendance.
- d.) The classroom teacher should deal with students who are continually late. That could include tutorials, noons, etc.
- e.) Following this course of action, a teacher may want to refer a student to school administration for excessive lates.
- f.) If, on rare occasions, a teacher should retain a student after class, that teacher should sign a late slip as excused, with the appropriate time, so that a student may enter directly into the next classroom.

Early Leave

If you wish to leave school during scheduled classes, you must fill out a "permission (green) slip" at the office and have it signed by the Principal or Vice-Principal.

Parent Expectations

We are here to support you and your student. Parents, please phone if you have a question. Home and school communication is vitally important. Follow us on Facebook, check our website for upcoming events, and connect to remind 101 on your cell phone.

Parents are welcome to contact the school at any time for assistance 306-862-4671 or contact teachers directly through email — lpmiller@nesd.ca or lastname@nesd.ca

We are here to help. This may go beyond education and include any other supports you require. Your parents' support is also important.

Respect for Others

All people at L.P. Miller are expected to treat staff and fellow students with courtesy, respect and dignity at all times. Treat others as you wish to be treated.

Conduct such as fighting, pushing, shoving, tripping and kicking are examples of inappropriate student behaviours.

Honesty

You are expected to treat others with honesty. Lying, stealing, and cheating are forms of dishonesty which show a lack of respect for yourself and others.

Profanity

You are expected to use appropriate language. Avoid the use of name-calling and crude, rude and obscene language as they are an assault on the dignity of others.

Social Conduct

While showing affection for others may be appropriate in some settings, certain behaviours are considered inappropriate in the school. Fondling, embracing and kissing will be discouraged on school property.

Smoking, Vaping, Alcohol and Drugs

Possession or consumption of alcohol during or after school hours is not permitted on school property. The use or trafficking of illicit drugs on school property and at school activities is forbidden. Smoking/Vaping is not permitted on school property. Paraphernalia associated with any of these practices will be confiscated by the staff and will not by returned to students or parents.

* All smokeless tobacco products are prohibited from L.P. Miller School and may be confiscated by the staff

Respect for Both Public and Private Property

It is believed that you should develop a code of personal values and civic responsibilities, showing respect for both public and private property. Acts of vandalism will be referred to parents/guardians and, if necessary, to the R.C.M.P. It is school policy to seek restitution for damage to school property.

L.P. Smart Device, Tablet and Laptop Usage

Goal: To allow all students to access technology in every classroom to enhance and support learning.

We want to further develop our student's understanding of digital citizenship and to teach/encourage students to learn how to be responsible and respectful digital citizens.

L.P. Miller believes that students need to access all tools available to support their learning. As a result, we are allowing students to use any smart device, tablet, or laptop (devices) in their classes for educational purposes.

Students are allowed to have devices out during breaks and noon hour with the expectation that the device does not hinder student's ability to arrive in class on time.

Here are some examples of how a device might be used in class:

- use the dictionary app to search for a new vocabulary word (or maybe there's an app that we can use to help pre-load vocabulary, etc)

- using your device to search for information relevant to the class.
- using your device to take notes during class (which can be shared later on their webpage)
- using the camera feature to capture an image/diagram drawn on the board or SMART board
- using your device to watch/find a YouTube video
- using the calendar feature of your device to stay organized.
- using a reminder feature to leave yourself notes of what you need to review, etc.
- using the text message option to follow a teacher on Twitter

Guidelines:

- 1) Students are only to use their device when the teacher gives them permission to utilize it for educational purposes. Device use is a privilege not a right.
- 2) Students must only use their device for the purpose given to them by their teacher or educational associate.
- 3) Students are responsible for the security of their devices at all times. The school will not be responsible for lost or stolen devices. The school will investigate any such matters and attempt to find out what happened, but responsibility begins and ends with the student.
- 4) Students without a device will have access to laptops provided by the school when possible.

Guidelines for appropriate use include:

- 1) Using your device in class with permission, you need to be willing to show your screen to your teacher at any time, and you are responsible for it at all times.
- 2) If you would like to use your device for something that was not outlined by the teacher then you need to ask permission first.
- 3) No Texting or instant messaging in class unless asked to do so by your teacher
- 4) Social Networking sites such as Facebook, Twitter, and MySpace will only be used for educational reasons and as directed by your teacher
- 5) Accessing school appropriate websites
- 6) Recording videos, images, or voice recordings with permission
- 7) Not participating in Cyber bullying
- 8) Ensuring you don't "Hack" or misuse someone else's device

Inappropriate Use Policy:

- 9) Level 0 If the device is being used inappropriately and a simple conversation from a staff member changes the behaviour, no further action is required. Teacher discretion will be utilized based on a positive or negative conversation with the student as to whether it will be considered a level 0 or 1. Based on the situation the teacher may decide to keep the device for the class. **Note: it is up to the teacher if they want start at Level 0 or Level 1.
- 10) Level 1 Inappropriate use of a device and the device is confiscated and brought to the office. The device is held in the office until the end of the day and the student must sign for its release.
- 11) Level 2 If inappropriate use occurs a second time within a year, the device is taken to the office. The device is held in the office until the end of the day and a parent/guardian must sign for its release.
- 12) Level 3 If inappropriate use occurs a third time within a year, the device is taken to the office. The teacher records the incident on the chart and informs Admin that this is the third offense. Administrators then treat this as a Level 3 discipline issue. Administrators will contact parents and set up an appropriate consequence such as a suspension.
- 13) Level 4 or more If inappropriate use occurs a fourth time or more within a year, the device is taken to the office. The teacher records the incident on the chart and informs Admin of the offense. Administrators then treat this as a Level 3 discipline issue. Administrators will contact parents and set up an appropriate consequence such as a suspension.

Note: students can go immediately to any level on the inappropriate use policy depending on the nature of the offense. If offense is serious enough, it could lead to suspension and/or contact with the RCMP and/or SaskTel.

Administrators reserve the right to confiscate a phone or ask a student to show what is on their phone.

MP3/iPOD use:

The use of handheld electronic sound devices (non-communication) will be left to the discretion of the teacher in his/her specific class. Class policy must be followed or the device will be removed according to the handheld communication device policy.

Personal Apparel and Dress Code

You are expected to dress in a clean, neat, appropriate manner. Clothing with offensive words, slogans, or pictures is considered inappropriate. Teachers have the discretion as to whether students are allowed to wear hats or jackets in their classroom.

Your footwear must not mark or damage the floors in any way.

You may be asked to wear special apparel for physical education, arts education, and/or practical and applied arts classes. These requests are usually based upon comfort, hygiene, and safety reasons.

You must supply the appropriate clothing such as shorts, T-shirts, running shoes and towels, for physical education. It is advised that gym clothes be taken home and washed frequently.

L. P. Miller Dress Code

At LP Miller we encourage students' self-expression through clothing, but we must also create a clean, safe and comfortable setting for both students and staff. Students who disregard this policy will be asked to change or asked to cover up. If they have nothing else appropriate to wear at school and they refuse to wear the extra clothes we have on hand then students will be sent home to change.

Specific Expectations:

- Clothing (including hats) must be free of inappropriate logos, slogans, phrases and pictures.
 The advertisement of alcohol or drugs and also sexual, racial and/or violent references are all inappropriate.
- All underwear must be hidden from view (this refers to both male and female students)
- No cleavage
- Bra straps may show as long as there is not any other violation of the dress code
- Shirts and pants should meet
- Midriff (stomach and sides) and back are to be covered
- Shorts and skirts should reach the mid-thigh. To the end of the fingertips when hands are relaxed at side is a quick way to measure, but it also depends on arm length. Essentially the garment should reach mid-thigh in front and back and while walking.
- Clothing cannot be see-through.

The expectations were developed with input from all groups and will hopefully be considered reasonable and fair.

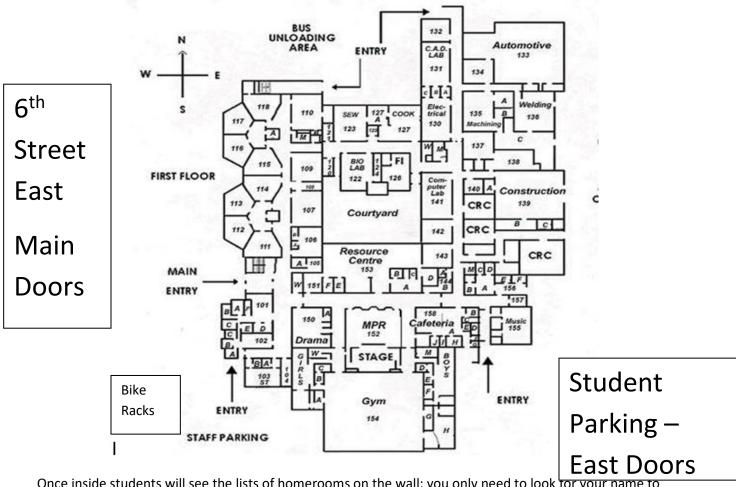
Everything You Need to Know for the First Day

Tuesday September 5th, 2023! Class starts at 8:55.

See L.P. Miller Expectations for information

Bus Loop – North Doors

L.P. MILLER COMPREHENSIVE SCHOOL MAP



Once inside students will see the lists of homerooms on the wall; you only need to look for your name to see what homeroom you are in. Homeroom runs for the first hour today and it is during home room that you receive your locker, your lock and a ton of important information!

Hint: Form = Homeroom Number.

<u>Homerooms</u>

<u>Homerooms</u>

		
Teacher	Form	Room Number
Ms. Warnock	701	202
Mrs. Grandfield	702	203
Mrs. Griffin	703	213
Ms. Garinger	704	200
Mrs. McClelland	801	208
Mrs. Brothwell	802	216
Mr. Stene	803	212
Mr. Bear	901	111
Mr. Rann	902	113
Mr. Demmans	903	205
Mr. Richardson	101	134
Mrs. Opp	102	207
Mr. Wang	103	109
Mr. Nesbitt	104	142
Mr. Bischoff	201	114
Mrs. Bowman	202	123
Mr. Corrigan	203	132
Mr. Trites	204	117
Mrs. Comfort	301	122
Mrs. Demmans	302	155
Mr. Shay Neufeld	303	116
Ms. Lukoni	304	137
Ms. Armstrong	FI	126



6th Street East Stairs

Homeroom starts at 8:55 and at that time you will get:


- Your lock
- Your locker
- Your schedule



Bell Schedule

8:50	Warning Bell – Students move to Period 1 Class
8:55 – 9:57	Period 1
9:57 - 10:02	First Morning Break
10:02 – 11:04	Period 2
11:04 - 11:09	Second Morning Break
11:09 - 12:11	Period 3
12:11 – 1:00	Noon Hour
1:00 – 1:05	Warning Bell – Students move to Period 4 Class
1:05 – 2:07	Period 4
2:07 – 2:12	Afternoon Break
2:12 – 3:14	Period 5

At 9:57 the teacher will dismiss you and you will make your way to your second period class.



Classes at L.P. Miller

Grade 7 – 9	Grade 10	Grade 11 (20 Level	Grade 12 (30 Level
		Classes)	Classes)
English	English A10, A11	English 20, 21	English A30, A31
Mathematics	English B10, B11	History 20, 21	English B30, B31
Social Studies	Workplace and	Workplace and	Workplace and
	Apprenticeship Math 10	Apprenticeship Math 20	Apprenticeship Math 30
Science	Foundations of Math and Pre-Calculus 10	Pre-Calculus 20	History 30
Health	Math 11	Foundations of Math 20	Social Studies 31
Arts. Education	History 10/ Social Studies 11	Physical Science 20	Native Studies 30
Physical Education	Natives Studies 10	Health Science 20	Law 30
Practical and Applied Arts	Science 10/11	Environmental Science 20	Psychology 30
	Wellness 10	Life Transitions 20	Pre-Calculus 30
	Visual Art 10	Visual Art 20	Foundations of Math 30
	Drama 10	Drama 20	Calculus 30
	Pottery 10	Construction 20	Biology 30
	Accounting 10	Drafting 20	Chemistry 30
	Food Studies 10	Electronics 20	Visual Art 30
	Construction 10	Machining 20	Drama 30

Grade 10	Grade 11 (20 Level	Grade 12 (30 Level
	Classes)	Classes)
Drafting 10	Welding 20	Physical Education 30
Electronics 10	Music 20	Accounting 30
Machining 10	Work Experience 20	Music 30
Mechanics 10	Accounting 20	Leadership 30
Music 10	Psychology 20	Food Studies 30
Work Experience 10	Physical Education 20	Life Transitions 30
Social Studies 18	Language Arts A28, B28	Construction 30
Science 18	Math 28	Drafting 30
Mathematics 18		Electronics 30
Language Arts A18 & B18		Machining 30
		Mechanics 30
		Entrepreneurship 30
		Work Experience 30
		Language Arts A38 &
		B38
		Social Studies 38

Students in Grades 7 and 8 have a homeroom teacher for the majority of their classes. Students in Grade 9 and 10 have more selections but they must take a full course load and students in Grade 11 and 12 have the most selection and can also opt for a spare if they meet the requirements to graduate.

L. P. Graduation Requirements

To graduate from L.P. Miller Comprehensive School, a student must have written the final examinations in the twenty-four credits in the regular areas of study as designated by Saskatchewan Ministry of Education for a complete Grade 12 standing.

Students who have failed a subject after writing the final June examinations forfeit participation in the commencement exercise, but may attend the banquet and graduation photograph. Also, school and graduation fees must be paid. The Rotary Exchange student may graduate if an application is made to do so.

Lunch Time

L.P. Miller has many options for lunch. Students can bring their own lunch from home or purchase food at the cafeteria. Students are welcome to eat in our Multi-purpose room or at the red picnic tables.





End of the Day

Most of our extra-curricular activities take place after school so be sure to take a look at the list of all of the activities we offer and <u>don't forget to do your homework</u>.

Student Activities

Students' Representative Council

The S.R.C. is made up of elected representatives, room representatives, and staff advisors. Regular meetings are held. The extracurricular activities of the school are governed by agencies of this organization. Students should be encouraged to make their wishes known through their room reps, therefore, it is most important that homeroom teachers do all they can to ensure that their homeroom elects a responsible room rep at the beginning of the year.

Student Government

Position	Division III	Division IV
Co-Presidents	Callie Cummings and Mya Lang	Lauren Froehlich and Allison Smith
Treasurer	Shallen McClelland	Emilia Stewart
Secretary	Kerstine Degway and Emily Osei- Boadi	Sydney Rann

Athletics

Sport	Sport	Sport
Archery	Junior Badminton	Junior Girls Volleyball – A Team
Senior Badminton	Junior Boys Basketball	Senior Girls Volleyball – A Team
Junior Girls Basketball	Junior Basketball – B Team	Junior Boys Volleyball
Senior Boys Basketball	Senior Girls Basketball	Senior Boys Volleyball
Cross Country Running	Junior Curling	Junior Girls Volleyball – B Team
Senior Curling	Grade 7/8 Tackle Football	Wrestling
Senior Tackle Football (Grade 9 – 12)	Junior and Senior Golf	
Special O Sports – Bowling, Curling, Track and Field, Golfing, Swimming	Junior and Senior Track and Field	

School Clubs and Student Organizations

Club/Organization	Club/Organization
Art Club	Creative Writing
Drama	Fight Foundation
ISCF	Fusion Inclusion
Division III SRC	Division IV SRC
Yearbook	YBEX
Weightlifting Club	GSA
Photography	

						202	3-20	024	1 - N				dar	FINA	۱L					v.03	2223
		Αl	JG. 20	23						Se	pt 20:	23					Oc	t. 202	23		
S	M	Т	W	Т	F	S	L	S	M	T	W	T	F	S	S	М	T	W	Т	F	S
		1	2	3	4	5							1	2	1	2	3	4	5	6	7
6	7	8	9	10	11	12	Н	3	4	1	6	7	8	9	8	9	10	11	12	13	14
3	14	15	16 23	17	18 25	19	_	10	11	12	13	14	15	16 23	15	16	17	18	19	20	21
20	21	22	30	24 31	25	26	_	17 24	18 25	19 26	20	21	22	30	22	23 30	24 31	25	26	27	20
11	20	Z5 T=	2	S=	0		Н	24	20	T=	20	S=	19	30	29	30	T=	21	S=	20	Н
		7-	2	3=	U					7-	20	3=	19				7-	21	3=	20	
		No	ov. 20	23						De	c. 20	23					Jar	n. 202	4		
S	M	т	W	Т	F	S		S	M	Т	W	Т	F	S	S	M	Т	W	Т	F	S
			1	2	3	4							1	2		1	2	3	4	5	6
5	6	7	8	9	(10)	11		3	4	5	6	7	8	9	7	8	9	10	11	12	13
12	13	14	15	16	17	18		10	11	12	13	14	15	16	14	15	16	17	18	19	20
9	20	21	22	23	24	25	_	17	18	19	20	21	22	23	21	22	23	24	25	26	27
26	27	28	29	30	<u> </u>		_	24	25	26	27	28	29	30	28	29	30	31		Ь.	
		T=	21	S=	20			31		T=	16	S=	16				T=	18	S =	17	
			h 00	24							20	0.4					A	- 000			
S	M	T	b. 20 W	24 T	F	S		S	M	T	or. 20	24 T	F	S	S	M	Т	r. 202 W	4 T	F	S
3	IVI		VV	1	2	3	-	0	IVI	_	VV	_	1	2	3	1	2	3	4	5	6
4	5	6	7	8	9	10	Н	3	4	5	6	7	8	9	7	8	9	10	11	12	13
1	12	13	14	15	16	17	-	10	11	12	13	14	15	16	14	15	16	17	18	(19)	20
18	19	20	21	22	23	24	-	17	18	19	20	21	22	23	21	22	23	24	25	26	27
25	26	27	28	29				24	25	26	27	28	29	30	28	29	30				
		T=	16	S=	16			31		T=	19	S=	19				T=	19	S=	19	
		M	ay 20	24			Jun. 2024											. 202	4		
S	М	Т	W	Т	F	S	Н	S	M	T	W	T	F	S	S	М	Т	W	Т	F	S
_		-	1	2	3	4	Н	2	-	_	_	-	-	1	-	1	2	3	4	5	6
5	6 13	7 14	8 15	9 16	10 17	11	Н	9	10	11	5 12	6 13	7	15	7 14	8 15	9 16	10	11	12 19	13 20
19	20	21	22	23	24	25	Н	16	17	18	19	20	21	22	21	22	23	24	25	26	27
26	27	28	29	30	31		_	23	24	25	×	27	28	29	28	29	30	31			-
		T=	22	S=	21		_	30		T=	20	S=	18								
т	194						_														
S	185																				
						LEGE	ND								STATU	TOR'	ү но	LIDA	YS		
First day of School						_2	\times			of Schoo			7-Aug	Civic Day		1	lan	N	lew Year	r's	
School Improvement Planning - NO STUDENTS						NO		Stu		Confere DOW	ence		4-Sep	Labor Day		19-	Feb	F	amily Da	ay	
Teacher Convention						T			Schoo				9-Oct	Thanksgivi	ng	29-	Mar	G	ood Frid	lay	
			School /	Admin -	NO STU	DENTS			5	statutory	Holiday	ıs		11-Nov	Remembra	ance	1-	Apr	Eas	ster Mon	nday
	0		Li	st Day o	of Terms		Т							25-Dec	Christmas		20-	May	V	ictoria D	ay
	Т			Teache	r Davs		\neg	S		Studer	nt Days			26-Dec	26-Dec Boxing Day		1-Jul			Canada Day	

Supply Lists

Division III Supplies

Student Fee (S.R.C.) 0 – no fees charged this year

Yearbook (Optional) 50.00

All cheques must be made payable to North East School Division or (NESD).

GRADE 7 SUPPLIES

- 5 three-ring binders 1 ¼ inch or bigger
- o 400 sheets loose leaf paper
- o 1 glue stick
- o 1 ruler with mm and cm
- Pencil crayons or multi-colour markers
- Eraser for ink or pencil
- o Geometry set
- 30 Pencils (H or 2H) enough for entire year
- o 16 ballpoint pens 4 red/12 blue enough for entire year
- 1 soft-sided pencil case
- Calculator
- o 2 boxes kleenex
- Headphones
- White out (tape or pens)

Physical Education

- o 1 pair running shoes
- o 1 pair socks
- o 1 pair gym shorts or sweat pants
- o 1 towel
- o 1 T-shirt
- Deodorant

NOTE: ALL PHYSICAL EDUCATION EQUIPMENT IS TO BE BROUGHT TO THE FIRST PHYS ED CLASS.

All students are expected to change for Phys Ed daily.

All physical education equipment MUST HAVE STUDENT'S FULL NAME - CLEARLY MARKED

GRADE 8 SUPPLIES

- 5 binders 1 ¼ inch or bigger
- o 700 sheets loose leaf paper
- 1 glue stick
- o 1 ruler with mm and cm
- Pencil crayons or multi-colour markers
- 2 erasers for ink or pencil
- o 30 Pencils (H or 2H) enough for entire year
- o 15 ballpoint pens blue/black enough for entire year
- 1 soft-sided pencil case
- Calculator with square root sign
- o 2 Highlighters

- o 2 boxes Kleenex
- 2 white pens/tapes
- Headphones
- Safety glasses for Practical Arts

Physical Education

- o 1 pair running shoes
- o 1 pair socks
- o 1 pair gym shorts or sweat pants
- o 1 towel
- o 1 T-shirt
- Deodorant

NOTE: ALL PHYSICAL EDUCATION EQUIPMENT IS TO BE BROUGHT TO THE FIRST PHYS ED CLASS.

All students are expected to change for Phys Ed daily.

All physical education equipment MUST HAVE STUDENT'S FULL NAME - CLEARLY MARKED

Practical Arts - a list of supplies will be provided by the teacher as the students work through each of the modules.

Practical Arts 8 Cooking - a large Sears catalogue, either Fall and Winter or Spring and Summer

GRADE 9 SUPPLIES

- 5 three ring binders 1 ¼ inch or 2.5 cm OR 3 (3") binders
- 400 sheets loose leaf paper
- o Geometry set & 30 cm Ruler
- o Pencil crayons, pens, erasers for ink and pencil, red pen, soft-sided pencil case
- o 1 glue stick
- 1 box kleenex
- Calculator basic scientific calculator is acceptable
- Head phones
- Graph paper

Physical Education

- o 1 pair running shoes
- o 1 pair socks
- 1 pair gym shorts or sweat pants
- o 1 towel
- o 1 T-shirt
- o Deodorant

NOTE: ALL PHYSICAL EDUCATION EQUIPMENT IS TO BE BROUGHT TO THE FIRST PHYS ED CLASS.

All students are expected to change for Phys Ed daily.

All physical education equipment MUST HAVE STUDENT'S FULL NAME - CLEARLY MARKED

Division IV Supplies

NEW REGISTRATIONS AND PREVIOUSLY REGISTERED STUDENTS

Student Fees (SRC) 0 – no fees charged this year Yearbook (optional) 50.00

All cheques must be made payable to North East School Division or (NESD).

Grade 10/11/12

Math - Workplace

- o scientific calculator
- o graph paper
- geometry set
- o ruler with both cm and inches
- pencil crayons
- 8 10 pencils
- \circ 2 3 erasers

Math - Foundations/Pre-Calculus

- o scientific calculator
- o graph paper
- geometry set or ruler

Construction

- o metric measuring tape. Min. 3600mm (metric & fractional)
- safety glasses

Machining/Welding

- safety glasses
- o 12' Measuring Tape (Welding 30)
- Shop coat or coveralls

Mechanics

- o shop coat or coveralls
- safety glasses

Pottery

Class attire – coveralls or smock

Science 10

o Protractor (geometry set)

Visual Art

- o package of color pencil crayons
- o 30 cm. ruler
- o white eraser

- o 2 -3 art pencils (H, 2H, HB, 6B, 4H
- o small paint brush (fine point)
- o notebook and sketchbook

Wellness/Physical Education

- o one pair running shoes
- o two pairs of socks
- o one T-shirt or sweatshirt
- o one pair shorts or sweat pants
- $\circ \quad \mathsf{towel} \\$
- o Deodorant

Chemistry

o Scientific calculator

Physics

- o Geometry set including compass and dividers
- o Scientific calculator